
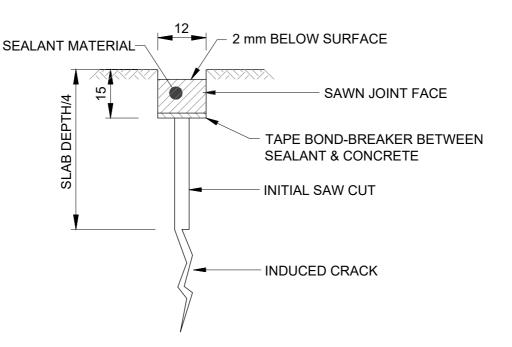
Reo Detail for Concrete

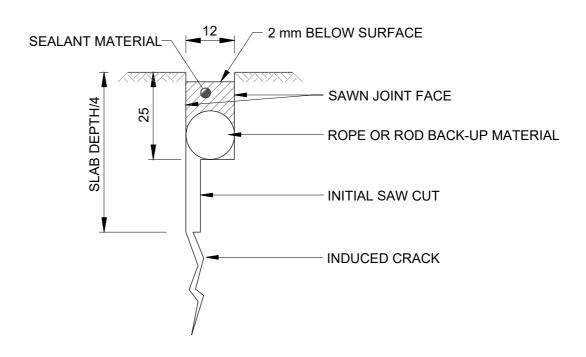








SEALANT DETAIL TYPE 1



SEALANT DETAIL TYPE 2

ALL MEASUREMENTS IN MILLIMETRES



REINFORCED CONCRETE PAVEMENT SEALANT DETAILS

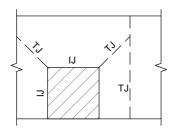
Banyule's Standard Drawings A copy can be found on Banyule's website www.banyule.vic.gov.au

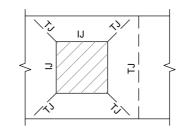
Approved by: James Kelly
Manager Delivery & Assets

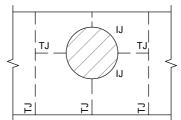
LAST UPDATED JULY 2019

A 150

NOT TO SCALE

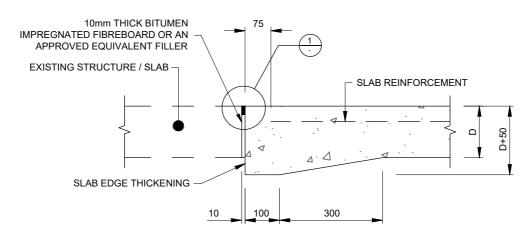






PIT / ACCESS HOLE AT EDGE (PLAN)

PIT / ACCESS HOLE NOT AT EDGE (PLAN)



TYPICAL SECTION

TOP 10MM TO BE FILLED WITH APPROVED POURING GRADE SEALANT TO MANUFACTURER'S SPECIFICATIONS

10
10
10MM THICK BITUMEN IMPREGNATED FIBREBOARD OR AN APPROVED EQUIVALENT FILLER

DETAIL
1
NOT TO SCALE
1

NOTES:

- EXPANSION FOAM TO BE USED AT PERIMETER OF ANY PIT
- 2. ALL SQUARE AND RECTANGULAR PIT/ACCESS HOLES MUST HAVE TOOL JOINTS AT 45 DEGREE ANGLE TO THE HORIZONTAL OR VERTICAL
- 3. 'D' DENOTES DEPTH OF PAVEMENT

ALL MEASUREMENTS IN MILLIMETRES

Banyule CITY COUNCIL

REINFORCED CONCRETE PAVEMENT ISOLATION JOINT

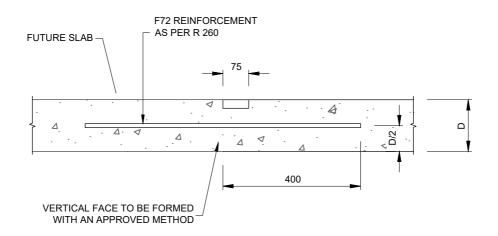
Banyule's Standard Drawings
A copy can be found on Banyule's website
www.banyule.vic.gov.au

Approved by: James Kelly Manager Delivery & Assets

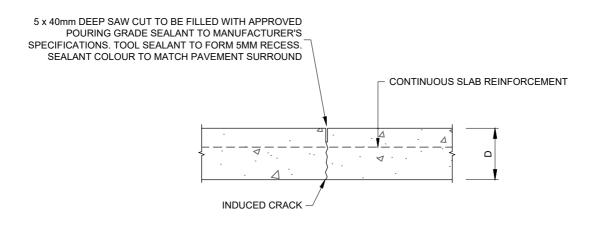
LAST UPDATED JULY 2019

A 155

NOT TO SCALE



TYPICAL FUTURE CONSTRUCTION JOINT



TYPICAL SAWN CONTRACTION JOINT

* 'D' DENOTES DEPTH OF FOOTPATH

ALL MEASUREMENTS IN MILLIMETRES



REINFORCED CONCRETE PAVEMENT JOINT DETAIL

Banyule's Standard Drawings
A copy can be found on Banyule's website
www.banyule.vic.gov.au

Approved by: James Kelly
Manager Delivery & Assets

LAST UPDATED JULY 2019

A 160

NOT TO SCALE

